

GOVERNMENT OF KARNATAKA

DEPARTMENT OF HEALTH & FAMILY WELFARE

COVID-19

MEDIA BULLETIN

DATE: 25.01.2023

The first case of Corona Virus infection, which has caused a pandemic resulting in catastrophic health implications and human miseries throughout the globe, was detected in state on 08.03.2020. It was a case of international traveler returning to Bengaluru Urban.

A robust surveillance system with elaborate contingency plan is in place for limiting the spread of the disease.

In the fight against COVID-19 pandemic an effective intervention in the form of COVID vaccination has been implemented in Karnataka since January 16th 2021 as per Government of India operational guidelines.

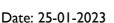
The state is addressing the ongoing challenge of COVID 19 through the 5 pillars of Management i.e., "Test- Track- Treat- Vaccinate and Adherence to COVID Appropriate Behaviour".

1	Today's Discharges	34
2	Total Discharges	4032305
3	Today's Tests Conducted	11357
4	Total Tests Conducted	69970660
5	New Cases Reported Today (24.01.2023, 00:00 to 23:59)	33
6	Total Active Cases	164
7	Today's Deaths Reported	0
8	Total Covid Deaths	40267
9	Total Positive Cases	4072778
10	Positivity Rate for the day (24.01.2023, 00:00 to 23:59)	0.29%
11	Weekly Total Positivity Rate [#]	0.33%
12	Case Fatality Rate (CFR) for the day (24.01.2023, 00:00 to 23:59)	0.00
13	Weekly Case Fatality Rate [#]	0.00

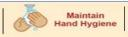
From 19-01-2023 to 25-01-2023

		CUMULATIVE						
SI. No	Intl Airport	No of Intl flights			Positive Reports	Positive (Jan - 2023)	Positive since 2020	
1	Bengaluru	28	4474	119	140	1	13	3611
2	Managaluru	4	336	10	9	0	0	678

	Particulars	Cumulative
Α	Total Passengers screened at Air ports	2272195
В	Total Passengers tested at Airports	70876









	Day 739 (till 3:30 PM)	Cumulative (16.01.2021 to 25.01.2023)
Achievement of HCW 1st dose	7	766638
Achievement of HCW 2nd dose	20	767049
Achievement of HCW Precaution Dose	1163	541408
Achievement of FLW 1st dose	10	946390
Achievement of FLW 2nd dose	15	949507
Achievement of FLW Precaution Dose	1098	607692
Achievement of 12-14 years 1st dose	1	2325002
Achievement of 12-14 years 2nd dose	2	2150289
Achievement of 15-17 years 1st dose	118	2816257
Achievement of 15-17 years 2nd dose	445	2718518
Achievement of 18-44 years 1st dose	717	29393676
Achievement of 18-44 years 2nd dose	2598	29562408
Achievement of 44-59yrs 1st dose	142	11600722
Achievement of 44-59yrs 2nd dose	480	11774018
Achievement of above 60 years 1st dose	82	7321229
Achievement of above 60 years 2nd dose	270	7449487
Achievement of 18+ years Precaution Dose	75047	6501917
Achievement of 60+ years Precaution Dose	9168	3684553
Achievement of > 45 years 1st dose	224	18921951
Achievement of > 45 years 2nd dose	750	19223505
Total 1st dose administered	1077	55169914
Total 2nd dose administered	3830	55371276
Total Precaution Doses administered	86476	11335570
Total Achievement	91383	121876760
Severe AEFIs	0	2
Serious AEFIs	0	23

LABORATORY DATA

Test done details -24-01-2023

Date	Rapid Antigen Detection Test	RT PCR & Other methods	Total Test	
Today	3213	8144	11357	
Cumulative Total (For 2023 till today)	81137	158975	240112	
Cumulative Total (For 2022)	3165442	9977684	13143126	
Cumulative Total (For year 2021)	6954678	35436679	42391357	
Cumulative Total (for year 2020)	3726803	10469262	14196065 69970660	
Cumulative Total (Tilldate)	13928060	56042600		

	Genome Sequencing COVID -19 Variants identified till date.										
SI.	V-00-1	March 20	21- Dec-2021	Jan-2022	2- Oct-2022	Nove & D	December -2022	Grand Total			
No.	VoC/VoI	VOC reported	% contribution	VOC reported	% contributio n	VOC reported	% contribution	VOC reported	% contribution		
1	Alpha	156	3.50%	-	1	•		156	0.80%		
2	Beta	8	0.20%	-	-	-		8	0.04%		
3	Delta & its Sublineages	4027	90.70%	599	4.20%	0	0.00%	4626	23.94%		
4	Others (ETA/kappa/ pango)	184	4.10%	683	4.80%	278	37.30%	1145	5.92%		
5	Omicron of Which	66	1.50%	12852	90.90%	467	62.60%	13385	69.28%		
5a	BA 1.1.529	62	93.90.%	1808	14.00%	1	0.21%	1871	13.97%		
5b	BA1	4	6.10%	132	1.00%	0	0.00%	136	1.00%		
5c	BA2	-		9681	75.30%	223	47.70%	9904	73.90%		
5d	BA3	-	-	19	0.14%	0	0.00%	19	0.14%		
5e	BA4	-	-	102	0.79%	0	0.00%	102	0.76%		
5F	BA5	-	-	1110	8.60%	22	4.71%	1132	8.45%		
	(i) XBB					221	47.30%	221	1.65%		
	Total	4441		14134		745		19320			

^{*}Data received from SSU.









Programmatic Updates

Mental Health Counselling Data (held on 24.01.2023)

No of patients counselled	Cumulative No of patients counselled
14	2807635

1	Karnataka has operationalised State Control Room & District Control Room for real time monitoring, address
	COWIN portal issues, AEFI queries and media scanning.
02	"Corona Watch" Mobile AP-P- can be downloaded from https://covid19.karnataka.gov.inln this app you can see
	the spots visited by Positive Patients up to 14 days Prior to testing Positive. Also, it shows the nearest First
	Respondent Hospitals and Helpline numbers.
03	During the COVID-19 lockdown period, for assisting public on fever, cold, cough & respiratory Problems
	a unique helpline Number 14410 called "Apthamitra" has been started by Government of Karnataka. 210 lines
	have been reserved for receiving calls of COVID-19.
04	To know the Result of the Covid test using SRF ID, please followthe link-
	https://www.covidwar.karnataka.gov.in/service1

Appeal to Public: Any individual who has been in personal contact with COVID-19 infected person must remain in Home Isolation irrespective of having any symptoms or not. Also, should self-notify if symptomatic to nearest Government Hospital or free call "Aptamitra" Helpline 14410. Follow COVID appropriate behavior such as maintain personal hygiene, wear mask covering both nose and mouth, use tissue paper/handkerchief while coughing or sneezing, frequently wash hands with soap and water or use hand sanitizer, maintain social distance and avoid attending mass social gatherings etc.,

Help us to Help you ←------Stay Home, Be Safe
Let us fight COVID-19 together

All the Guidelines and Advisories are available at State Health and Family Welfare Department Website:

https://karunadu.karnataka.gov.in/hfw/kannada/Pages/covid-19.aspx

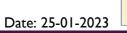
Govt. of Karnataka Official COVID-19 Information Website:

http://covid19.karnataka.gov.in

Date: 25-01-2023

COVID-19 Vaccination Program Information:

	District wise COVID-19 vaccination coverage Cumulative till 25.01.2023, 3:30 PM (Source: District wise coverage in CoWIN Portal)																				
		2000	1800000000	. 333.49	Cı	ımulat	ive till							overage	n CoWI		Litterance		AND THE STREET		
	District	Achievem	ent Health C	are Worker	Achievem	ent Front Li	ne Worker		ent of 12-14 ears		ent of 15-17 ars		ent of 18-44 ars	Achievement	of 45+ years	Achievement of 18+ years	Achievement of 60+ years		Total Ad	chievement	
.No.		1st Dose	2nd Dose	Precaution Dose	1st Dose	2nd Dose	Precaution Dose	1st Dose	2nd Dose	1st Dose	2nd Dose	1st Dose	2nd Dose	1st Dose	2nd Dose	Precaution Dose	Precaution Dose	1st Dose	2nd Dose	Precaution Dose	Total Doses Administered
1	BBMP	210426	207267	99170	382046	373651	145465	297360	254265	361784	355376	5757684	5669170	2678076	2644517	815303	400633	9687376	9504246	1460571	20652193
2	Belagavi	44528	44845	38269	69155	69211	56427	188091	177662	232788	227715	2093189	2142012	1438676	1477823	399292	291532	4066427	4139268	785520	8991215
3	Mysore	40380	40874	27054	36041	36590	21701	109409	108266	135337	134856	1389069	1409284	1035490	1055907	501015	215728	2745726	2785777	765498	6297001
4	Bellary	22180	22595	20081	21523	21520	14602	126598	119997	157175	151475	1304781	1325007	749154	770474	388069	140752	2381411	2411068	563504	5355983
5	Tumkur	22971	23067	19890	20664	21968	14523	90168	81739	100678	97023	1077428	1078635	914895	928031	180602	112808	2226804	2230463	327823	4785090
6	Kalaburgi	23725	24005	14135	25976	26076	17244	120383	105082	151095	129129	1159420	1183457	658575	685777	140180	76243	2139174	2153526	247802	4540502
7	Vijayapura	16706	16990	12555	27565	27573	23877	100525	98473	118089	106921	1036514	1015726	640351	645064	245152	123636	1939750	1910747	405220	4255717
K	Dakshina Kannada	50264	48856	30142	14149	14561	12243	71765	67971	96008	95110	946289	955008	707639	712613	109015	88737	1886114	1894119	240137	4020370
9	Dharwad	22160	22257	19789	18317	18850	20050	74375	64792	84028	79585	902913	908083	567531	582813	184265	93694	1669324	1676380	317798	3663502
10	Hassan	17500	17788	14332	18297	18898	13889	51464	49004	60606	58172	734288	741538	610335	623309	233957	185904	1492490	1508709	448082	3449281
11	Mandya	15343	15590	14145	14442	15038	13654	54427	51484	60344	59909	691619	715256	633304	653054	253795	187775	1469479	1510331	469369	3449179
17	Bagalkot	18111	18316	13578	26215	26182	13728	81910	71988	93032	88731	841033	836291	538103	543718	117579	88247	1598404	1585226	233132	3416762
13	Raichur	14963	15297	13434	11493	11950	12219	86775	82066	82595	81068	874079	882271	465392	475529	204995	78105	1535297	1548181	308753	3392231
14	Bangalore Urban	35048	34250	20873	28907	30719	29059	56462	50752	62366	61579	950052	930714	388630	377833	219979	65758	1521465	1485847	335669	3342981
15	Chitradurga	13632	14283	14923	30005	29676	33437	60740	54835	75407	73273	701011	706850	541257	549479	163371	133761	1422052	1428396	345492	3195940
16	Shimoga	23171	22797	13993	18197	18050	9654	58274	49861	72266	70055	735956	731190	555675	562798	155102	79174	1463539	1454751	257923	3176213
17	Bidar	13603	13864	11663	22583	22947	16947	73134	67095	87232	85272	739611	764195	487456	510287	113916	78897	1423619	1463660	221423	3108702
18	Davanagere	15958	15943	11725	15943	16327	8397	54102	53396	79823	79130	697367	705312	519614	532547	194932	102536	1382807	1402655	317590	3103052
19	Kolar	14830	15157	13851	17451	18127	19208	55059	51969	76043	72652	721639	749926	452182	470911	198799	130072	1337204	1378742	361930	3077876
20	Haveri	9738	9896	8809	9053	9505	8473	59515	59135	76739	73329	727792	729992	460339	471155	128117	77257	1343176	1353012	222656	2918844
21	Koppal	10231	10363	11131	12269	12634	12540	67181	66478	84049	82476	626487	621285	355386	366621	212219	90097	1155603	1159857	325987	2641447
72	Uttar Kannada	15452	15548	13334	11067	11394	9323	44645	44058	57304	56262	575209	578255	472857	482337	129274	95458	1176534	1187854	247389	2611777
23	Chikkaballapur	9716	9921	9093	10770	11066	8862	44788	43144	59063	58221	546830	546734	417648	425493	198093	94805	1088815	1094579	310853	2494247
24	Udupi	24295	24329	18949	7315	7576	6900	35901	35876	49362	48963	510642	506872	463469	463248	140753	147461	1090984	1086864	314063	2491911
25	Yadgir	6255	6430	6433	17768	17815	12788	63198	52338	63322	58143	529619	547823	290155	306071	183348	59792	970317	988620	262361	2221298
26	Bangalore Rural	11354	11621	10301	17599	18586	16226	39917	37790	41386	40052	513132	553056	297388	298102	155899	52419	920776	959207	234845	2114828
27	Ramanagara	9262	9592	9103	12907	13420	13462	34080	31281	40087	38895	450478	463074	357903	365719	139355	120793	904717	921981	282713	2109411
28	Chikamagalur	10132	10317	8524	7874	8249	4929	33889	33572	42414	42260	423076	435177	379086	383982	129693	76001	896471	913557	219147	2029175
29	Gadag	10371	10525	9183	8980	9233	7032	41930	38755	59185	57720	487414	480943	313457	317793	85356	61956	921337	914969	163527	1999833
30	Chamarajanagar	7992	8112	7179	7017	7222	6450	30428	28833	32327	31756	427973	419882	351596	357687	114277	92900	857333	853492	220806	1931631
31	Kodagu	6341	6354	5767	4802	4893	4383	18509	18332	24323	23410	221082	229390	180332	182813	66215	41622	455389	465192	117987	1038568
	Total	766638	767049	541408	946390	949507	607692	2325002	2150289	2816257	2718518	29393676	29562408	18921951	19223505	6501917	3684553	55169914	55371276	11335570	121876760









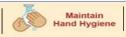


	Districtwise Abstract of COVID-19										
SI. No	District Name	Today's Positives	Total Positives	Today's Discharges	Total Discharges	Total Active Cases	Today's Reported Covid Deaths	Total Covid Deaths	Death due to Non-Covid reasons		
1	Bagalakote	0	41209	0	40840	0	0	369	0		
2	Ballari	0	117395	0	115605	1	0	1787	2		
3	Belagavi	0	101831	0	100823	0	0	1006	2		
4	Bengaluru Rural	0	80383	0	79466	5	0	912	0		
5	Bengaluru urban	29	1877369	31	1860245	133	0	16990	1		
6	Bidar	0	30056	0	29631	1	0	420	4		
7	Chamarajanagara	0	44381	1	43842	0	0	528	11		
8	Chikkaballapura	0	56175	0	55710	2	0	462	1		
9	Chikkamagaluru	0	58084	0	57676	1	0	407	0		
10	Chitradurga	0	46601	0	46359	0	0	242	0		
11	Dakshina Kannada	0	137195	0	135332	1	0	1852	10		
12	Davanagere	0	0 58178 0		57550	0	0	628	0		
13	Dharwada	0	86394	0	84977	1	0	1409	7		
14	Gadag	0	30698	0	30359	0	0	339	0		
15	Hassana	0	145831	0	144517	3	0	1309	2		
16	Haveri	0	27228	0	26554	0	0	674	0		
17	Kalaburagi	0	77653	0	76762	0	0	891	0		
18	Kodagu	0	50868	0	50510	3	0	354	1		
19	Kolara	0	64216	0	63548	1	0	667	0		
20	Koppala	1	41591	1	41045	1	0	545	0		
21	Mandya	0	102453	1	101741	0	0	712	0		
22	Mysuru	2	233996	0	231419	4	0	2573	0		
23	Raichuru	0	46326	0	45956	1	0	369	0		
24	Ramanagara	0	31326	0	30977	0	0	349	0		
25	Shivamogga	1	84671	0	83521	4	0	1145	1		
26	Tumakuru	0	160877	0	159654	0	0	1223	0		
27	Udupi	0	96457	0	95906	1	0	550	0		
28	Uttara Kannada	0	72042	0	71223	0	0	819	0		
29	Vijayapura	0	41233	0	40710	1	0	522	0		
30	Yadagiri	0	30025	0	29814	0	0	211	0		
31	Others*	0	36	0	33	0	0	3	0		
	Total	33	4072778	34	4032305	164	0	40267	42		

Date: 25-01-2023









Annexure – I

			Today's Discharges
Sl.No	District Name	Total	Patient Number*
1	Bagalakote	0	0
2	Ballari	0	0
3	Belagavi	0	0
4	Bengaluru Rural	0	0
5	Bengaluru Urban	31	4128958 4128962 4128963 4128964 4128947 4128955 4128965 4128966 4128968 4128969 4128973 4128978 4128988 4128998 4128974 4128976 4128984 4128985 4128987 4128990 4128999 4129000 4129001 4129003 4129006 4129007 4129008 4129024 4129025 4128996 4129022
6	Bidar	0	0
7	Chamarajanagara	1	4128997
8	Chikkaballapura	0	0
9	Chikkamagaluru	0	0
10	Chitradurga	0	0
11	DakshinaKannada	0	0
12	Davanagere	0	0
13	Dharwada	0	0
14	Gadag	0	0
15	Hassana	0	0
16	Haveri	0	0
17	Kalaburagi	0	0
18	Kodagu	0	0
19	Kolara	0	0
20	Koppala	1	4129027
21	Mandya	1	4129034
22	Mysuru	0	0
23	Raichuru	0	0
24	Ramanagara	0	0
25	Shivamogga	0	0
26	Tumakuru	0	0
27	Udupi	0	0
28	Uttara Kannada	0	0
29	Vijayapura	0	0
30	Yadagiri	0	0
	Total	34	

^{*} Patient numbers are State P Code

Annexure – 2

No COVID-19 Death reported today.



Page **6** of **6**